
# "X4115" series 4.1x1.5x0.7 mm 32.768 KHz Tuning Fork Surface Mount Crystal





- ☐ Precision time piece in miniature ceramic package for SMD mounting.
- □ 100% RoHS compliant and lead-free product.
- ☐ Low aging. High shock and vibration resistant.
- ☐ Applications include real-time clocks, battery operated devices.



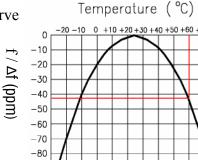


#### **GENERAL SPECIFICATIONS**

| Mercury Part No.             | X4115-32.768K-12.5P or X4115-32.768K-9P                   |
|------------------------------|---|
| Frequency                    | 32.768KHz   |
| Crystal Cut                  | X-CUT   |
| Mode of Oscillation          | Fundamental mode  |
| Turnover Temperature         | 25°C ±5°C   |
| Frequency Tolerance at 25°C  | ±20ppm max. with drive level at 0.1 uW                    |
| Frequency vs. Temperature    | -0.035 ppm± 0.008 ppm/°C <sup>2</sup> max. Parabolic      |
| Equivalent Series Resistance | 50 KΩ typical; $65$ KΩ max. with drive level at $0.1$ uW  |
| Shunt Capacitance (Co)       | 1.2 pF typical; 2.0 pF max.                               |
| Motional Capacitance (C1)    | 2.0 fF typical  |
| Load Capacitance (CL)        | 9 pF or 1 2.5pF   |
| Drive Level                  | 0.1 μW typical; 0.5 u W max.                              |
| Aging at 25°C                | ±3 ppm / year max.  |
| Insulation Resistance        | 500 MΩ min. at 100 V±15 V DC                              |
| Packaging                    | 12 mm tape. 4 mm pitch, 177.4 mm reel, 3000 pcs per reel. |

## FREQUENCY TEMPERATURE CHARACTERISTIC CURVE

by curve



by calculation

Frequency deviation at one particular temperature (Tx) with respect to the frequency at +25°C is

$$\Delta f/f (ppm) = -0.035 * (Tx - 25)^2$$

Example: at +60°C, the frequency drifts -42.8 ppm.

$$\Delta f/f (ppm) = -0.035*(60-25)^2 = -42.8 ppm$$

### **HOW TO ORDER**

|                      | : Please specify |
|----------------------|------------------|
| Ø.                   |                  |
| X4115 — 32.768K — 9P |                  |
| 0 0 0                |                  |

**①**: Crystal package prefix; **②**: Frequency: 32.768 KHz; **③**: Load Capacitance (CL): 9P for 9 pF load capacitance; 12.5P for 12.5 pF load capacitance.

#### MERCURY www.mercury-crystal.com

Taiwan: TEL (886)-2-2695-7099, FAX (886)-2-2695-7473, e-mail: sales-tw@mercury-crystal.com U.S.A.: TEL (1)-909-466-0427, FAX (1)-909-466-0762, e-mail: sales-us@mercury-crystal.com

| MERCURY | Page 2 of 2 | Date: Aug. 1, 2007 | Rev. 1 |
|---------|-------------|--------------------|--------|
|         |             |                    |        |

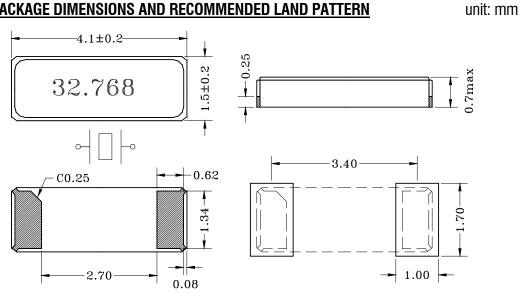
# "X4115" series 4.1x1.5x0.7 mm 32.768 KHz **Tuning Fork Surface Mount Crystal**



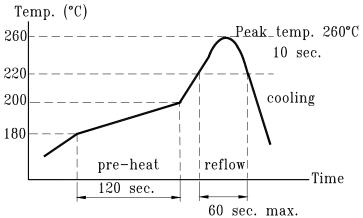
## **ENVIRONMENTAL SPECIFICATIONS**

| Green Requirement                          | RoHS compliant and Pb (lead) free  |  |
|--|--|--|
| <b>Operable Temperature Range</b>          | -40°C to +85°C   |  |
| Storage Temperature                        | -55°C to +125°C  |  |
| Shock                                      | ±10 ppm max. Free drop 3 times from 75 cm height onto a hard wooden board.   |  |
| Vibration                                  | ±5 ppm max. Frequency: 10 to 60 Hz, amplitude: 1.5 mm, period: 2 ~3 min., durati 2 hours each direction.   |  |
| Resistance to Soldering Heat               | ±5 ppm max. Reflow twice at 260°C and 10 sec. max.   |  |
| <b>Temperature Cycling</b>                 | ±10 ppm max. 100 cycles of -40°C to +85°C, 30 min. soak time at each temp. extreme   |  |
| High and Low Temperature<br>Operating Life | $\frac{1}{2}$ $\frac{1}$ |  |
| <b>Highly Accelerated Stress Test</b>      | ated Stress Test ±10 ppm max. +60°C, 90 to 95% relative humidity for 500 hours   |  |

## PACKAGE DIMENSIONS AND RECOMMENDED LAND PATTERN



## RECOMMENDED REFLOW **SOLDERING PROFILE**



| MERCURY  | Page 2 of 2  | Date: Aug. 1, 2007  | Rev. 1 |
|----------|--------------|---------------------|--------|
| WILICORT | 1 450 2 01 2 | Date. 1145. 1, 2007 | 100 1  |